



PMP-S222

SPT Family: Standard Pressure Transmitters

OEM pressure transmitter for high pressure and aggressive media application

DATASHEET

- COMPACT DESIGN, HIGH INTEGRATION DENSITY
- HIGH MEDIA RESISTANCE, NO INTERNAL SEALS, WITHOUT WELD SEAM
- DIAGNOSTIC FUNCTION BASED ON THE OUTPUT SIGNAL (OPTIONAL)
- CAN BE APPROVED FOR HYDROGEN
- CUSTOMIZING POSSIBLE
- FOR HIGH QUANTITIES MOQ 500

MAIN FEATURE

- **pressure ranges**: 10 to 1000 bar [145psi to 14.500psi]
- mechanical connections: G1/4"A Form E, DIN EN ISO1179-2; 1/4"-18 NPT; 7/16-20 UNF SAE J514
- electrical connections: M12x1 (S763-4) (plastic), Packard Metri-Pack, DEUTSCH DT 04-3P, DEUTSCH DT 04-4P, AMP Superseal
- wetted parts: stainless steel 1.4404 (316L)
- response time: typ. 1 ms
 accuracy: ≤ 0.5 % FSO
- certificate: EC 79/2009 Hydrogen type approval up to 600 bar





DESCRIPTION

The piezoresistive, very compact pressure transmitters from SPT-Family (without oil reservoir) is **based on a new type of** two-chip technology (P2P Technology - our patented development), which enables the highest demands on robustness and performance such as stability, vibration, and shock resistance.

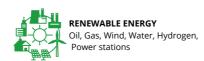
It was specially designed for OEM series use in harsh environmental conditions, such as those that prevail in the off-road sector (Vehicles and Machines in Construction, Mining, Farming, Military etc). Compared to conventional machine building, the field of mobile equipment has more demanding requirements, particularly with regard to resistance to overpressure, vibration and shock, as well as increased EMC performance. The pressure sensors PMP-S222-H were specially optimized for this and are therefore a robust solution for one of the sensor types most frequently used in mobile equipment.

All manufacturing steps from packaging in modern clean rooms to final calibration take place in Prignitz Mikrosystemtechnik in Germany.

APPLICATIONS



INDUSTRIAL AUTOMATIONTest stands, CNC equipment,
Presses, HVAC







OFF HIGHWAY MOBILE EQUIPMENTVehicles and Machines in Construction,
Mining, Farming, Military



TRANSPORTATIONTrucks, Busses, rail, Road
Construction Machines



MARINE & OFFSHORE Engines, Hydraulic, Fluidhandling

TECHNICAL SPECIFICATIONS

INPUT PARAMETERS											
Pressure ranges (in bar) *											
Nominal pressure	10	16	25	40	60	100	160	250	400	600	1000
Over pressure	20	32	50	80	120	200	320	500	800	1200	1400
Burst pressure	50	75	100	200	250	500	750	1000	1400	1800	2000
Pressure ranges (in psi) *											
Nominal pressure	150	250	360	600	900	1500	2500	3625	6000	9000	14500
Over pressure	300	500	720	1200	1800	3000	5000	7250	12000	18000	20300
Burst pressure	750	1125	1500	3000	3750	7500	11250	14500	21000	2700	0 29000
Pressure type	ga	uge,	seal	ed re	ferer	nce (>	60 ba ı	r)			
Mechanical connections							1179- AE J51	2; 4; 9/10	5-18 U	NF	
Tightening torque	typ	25	Nm;	max	50 N	m					
Wetted parts	sta	inle	ss st	eel 1	.4404	(3161	_)				
Body material	sta	inle	ss st	eel 1	.4301	/AISI	304				
		0	UTPL	JT SIZ	ZES						
Electrical connections							1 (S7 ersea		astic),	Deut	sch DT04-3P,
Output signal**	4	20 m	ıΑ				15 V			ration	netric 0.54.5 V
Supply voltage		32					732				netric 5 V DC+-10 %
Load resistance	< (\	/sup	ply -	10)V/	0.02 A	\ :	≥ 2 kO	hm		≥ 2 kC)hm
typ. 1 ms max. 2 ms											
PERFORMANCE CHARACTERISTICS											
ccuracy (25°C) ≤ 0.5 % FSO											
Overall accuracy (- 5°C 85°C)	≤ 1	.50	% FS	0							
Long-term stability	≤ 0.1 % FS per year in referential conditions										
Ambient temperature	- 40	0+	105°	,C							
Medium temperature	- 40	0+	125°	С							
Storage temperature	- 40	0+	125°	,C							
Shock resistance	100	00 g	to IE	C 600)68-2·	-32					
Vibration resistance	20	g to	IEC (50068	3-2-6						
Protection class	dep	oend	ing o	n elec	trical	conne	ection,	see dr	awing	of elec	trical connectors
	ELECTRICAL PROTECTION										
Reverse polarity	yes										
Dielectric strength			V D								
Short-circuit strength	HV 350 V DC KS Out+ / UB- (for 1s)										
CE-CONFORMITY 2014 / 20 / EU page to DIN EN 61226 1 DIN EN 61226 2 2											
EMV guidline	2014 / 30 / EU acc. to DIN EN 61326-1, DIN EN 61326-2-3										
RoHS guideline 2011/65/EU											
OTHER											
Weight		0 g									
* Other on request	> 1	0 m	illion	load	l cycl	es					

^{*} Other on request

^{**} Output is calibrated at zero and full scale

ELECTRICAL CONNECTION

Other pinouts on request



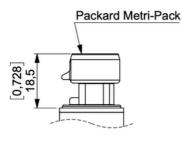


Binder M12x1 (S763-4)

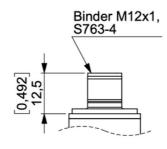


DT04-3P

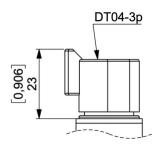




	PinA	PinB	PinC
0.5 -4.5 V; 1-5V	-	+	V/I out
4-20 mA	-	+	nc



	Pin1	Pin2	Pin3	Pin4
0.5 -4.5 V; 1-5V	+	V/I out	-	nc
4-20 mA	+	nc	-	nc

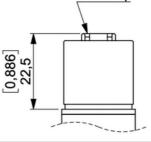


	PinA	PinB	PinC
0.5 -4.5 V; 1-5V	+	-	V/I out
4-20 mA	+	-	nc

DT04-4P

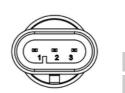
IP 67



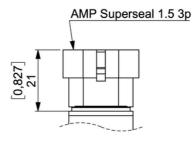


	Pin1	Pin2	Pin3	Pin4
0.5 -4.5 V; 1-5V	-	+	nc	V/I out
4-20 mA	-	+	nc	nc

AMP Superseal



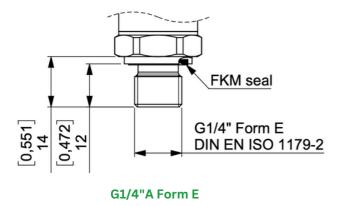
IP 67 < 50 bar IP 65

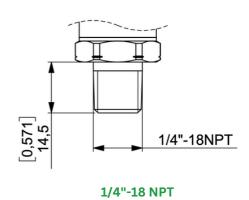


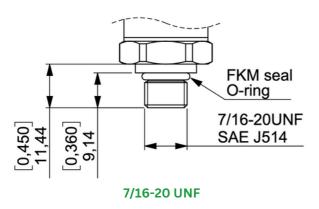
	PinA	PinB	PinC
0.5 -4.5 V; 1-5V	V/I out	-	+
4-20 mA	nc	_	+

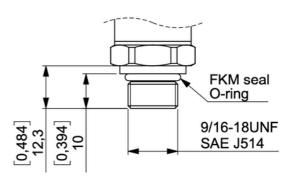
PROCESS CONNECTIONS (EXAMPLES)

Contact us for other connections. We can realise different special customized solutions



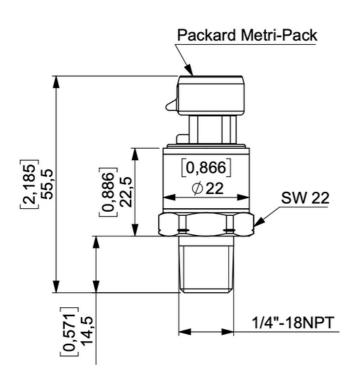






9/16-18 UNF

PRODUCT CONSTRUCTION





Befor installation and operation, ensure that the appropriate pressure sensor has been selected in terms of pressure range, design and specific measuring conditions. Non compliance can result in serious injure and/or damage to the equipment.

WARNING: Prignitz Mikrosystemtechnik reserve the right to modify their products without notice. It is imperative that we should be consulted over any particular use or application of our products and it is the responsibility of the buyer to establish, particularly through all the appropriate testes, that the product is suitable for the use or application. Under no circumstances will our warranty apply, nor shall we be held responsible for any application (such as any modification, addition, deletion, use in conjunction with other electrical or electronic components, circuits or assemblies, or any other unsuitable material or substance) which has not been expressly agreed by us prior to the sale of our products.

APPROVALS CERTIFICATE

CE Compliance: EMC directive 2014 / 30 / EU according in EN 61326-2-3

RoHS guideline: 2011/65/EU

Approved according to the European Directive EC79/2009

PRIGNITZ-Mikrosystemtechnik GmbH is certified acc. to ISO 9001. We offer a multitude of products compliant with ATEX,

IECEx, CSA, and other worldwide relevant qualifications.













CUSTOMIZED SOLUTIONS

An indisputable advantage of the products from Prignitz Mikrosystemtechnik is that in addition to the specified parameters, a variety of specific customer requests can be implemented:

- EX versions are available for use in hazardous areas (ATEX, IECEx, CSA)
- other process and electrical connections available in a wide range of options
- analog output signals can be customized upon request.

Feel free to ask us. We are ready to implement individual solutions for you.

TRANSPORT, PACKAGING AND STORAGE

Transport

Check the pressure transmitter for any damage that may have been caused during transportation. Obvious damage must be reported immediately.

Packaging and storage

Do not remove packaging until just before mounting.

Keep the packaging as it will provide optimum protection during transport (e.g. change in installation site, sending for repair).

Permissible conditions at the place of storage:

• Storage temperature: -40 ... +125 °C

DISMOUNTING, RETURN AND DISPOSAL

Dismounting

Physical injuries and damage to property and the environment caused by hazardous media. Upon contact with hazardous media (e.g. oxygen, acetylene, flammable or toxic substances), harmful media (e.g. corrosive, toxic, carcinogenic, radioactive), and also with refrigeration plants and compressors, there is a danger of physical injuries and damage to property and the environment.

- Should a failure occur, aggressive media with extremely high temperature and under high pressure or vacuum may be present at the instrument.
- Wear the requisite protective equipment.

Dismounting the instrument

- Depressurise and de-energise the pressure transmitter.
- Disconnect the electrical connection.
- Unscrew the pressure transmitter with a spanner using the spanner flats.

Return

Strictly observe the following when shipping the instrument:

All instruments delivered to Prignitz Mikrosystemtechnik must be free from any kind of hazardous substances (acids, bases, solutions, etc.) and must therefore be cleaned before being returned.

Edition version: D/S222/Rev.2/June.2023/ENG

PMP-S222-XX-(XX..XX)-XX-XXX-XXX-XXX

FAMILIES

S = SPT Family

TECHNOLOGY & MATERIAL

22 = P2P Technology with stainless steel 1.4404 (316L)

ELECTRICAL OUTPUT

10 = 4...20 mA

U5 = 1...5 V

UR = ratiometric

PRESSURE RANGES

e.g.

(0...500)

(0...10)

UNIT

01 = bar

16 = psi

TYPE OF PRESSURE

g = gauge

S = Sealed reference

Customised
Article number

ELECTRICAL CONNECTION

01 = Packard Metri-Pack

04 = M12x1 (plastic); 4P

09 = DT 04-3P

10 = DT 04-4P

11 = AMP Superseal

SNUBBER

S = snubber

N = no snubber

PROCESS CONNECTIONS

00 = customized

01 = G1/4"A form E

08 = 1/4"-18 NPT

09 = 7/16-20 UNF

10 = 9/16-18 UNF



MIKROSYSTEMTECHNIK









© 2023 PRIGNITZ Mikrosystemtechnik GmbH All rights reserved. / Alle Rechte vorbehalten.

CONTACTS:

Tel.: **+49 (0) 38 77 / 5 67 46-0** Fax: **+49 (0) 38 77 / 5 67 46-18**

Margarethenstraße 61 19322 Wittenberge / Elbe Germany

info@prignitz-mst.de